



St. Thomas College (Autonomous) Thrissur

# REPORT

# **STUDENTS FEEDBACK ANALYSIS ON CURRICULUM († 2021-2022 )**

For the academic year 2021-2022, the feedback about the syllabus was collected from the stakeholders. All these feedbacks were collected by using a five-point rating scale and analysed using R Programming software.

#### STUDENT FEEDBACK ANALYSIS ON CURRICULUM

The student's feedback form consisted of questions that truly indicated their satisfaction level about the syllabus. Given below are the conclusions obtained by analyzing the student's feedback for the academic year 2021-2022

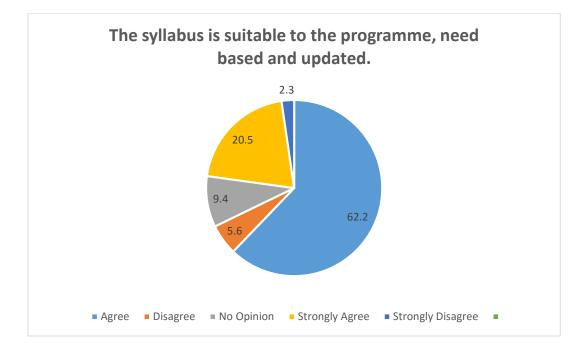
- Most of the students (83%) agreed to the statement that the syllabus is suitable to the programme, need-based and updated.
- There is an agreement (73%) to the fact that the syllabus has a good balance between theory and application.
- The syllabus generated interest in the subject area for 77% of them.
- The syllabus is relevant to professional development and preparation for jobs for 71% of them.
- Around 70% of the students agreed to the statement that the syllabus covers recent trends and developments.
- The syllabus prepared and motivated 71% of them to pursue higher education/research.



Principal St. Thomas College (Autonomous) Thrissur - 680 001

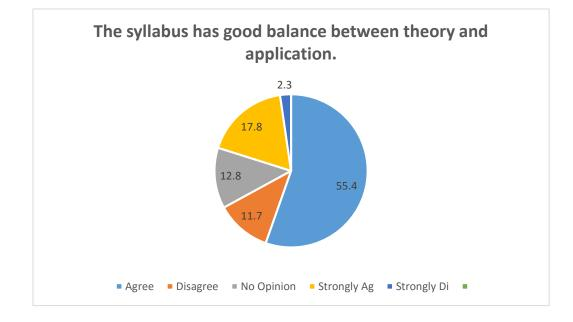
The syllabus is suitable to the programme, need based and updated.

Attribute	Percentage of Responses
Agree	62.2
Disagree	5.6
No Opinion	9.4
Strongly Agree	20.5
Strongly Disagree	2.3
Total	100.0



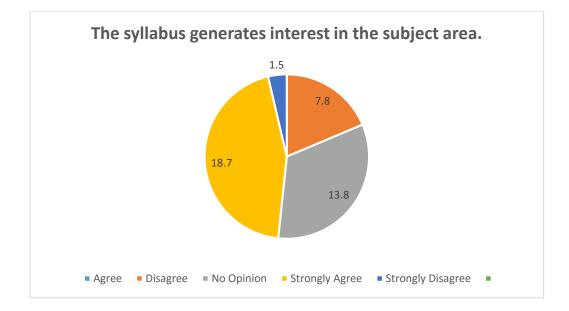
<b>T1 1 1</b>	1	1. 1	1 4	41	1 1. 1. 4.
The syllabus	has good	balance	between	theory and	d application.

Attribute	Percentage of Responses
Agree	55.4
Disagree	11.7
No Opinion	12.8
Strongly Agree	17.8
Strongly Disagree	2.3
Total	100.0



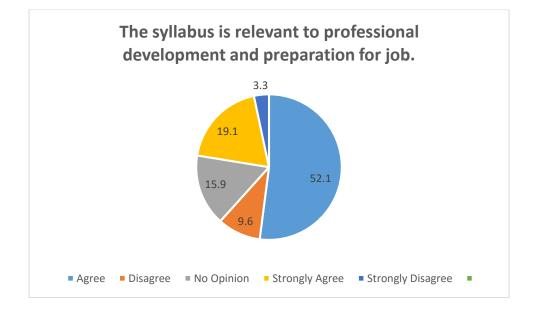
## The syllabus generates interest in the subject area.

Attribute	Percentage of Responses
Agree	58.1
Disagree	7.8
No Opinion	13.8
Strongly Agree	18.7
Strongly Disagree	1.5
Total	100.0



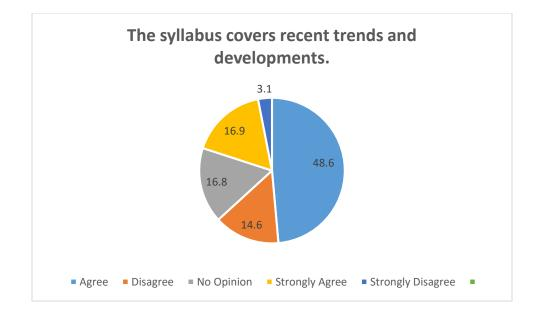
The syllabus is relevant to professional development and preparation for job..

Attribute	Percentage of Responses
Agree	52.1
Disagree	9.6
No Opinion	15.9
Strongly Agree	19.1
Strongly Disagree	3.3
Total	100.0



## The syllabus covers recent trends and developments.

Attribute	Percentage of Responses
Agree	48.6
Disagree	14.6
No Opinion	16.8
Strongly Agree	16.9
Strongly Disagree	3.1
Total	100.0



The syllabus prepares and motivates me to pursue higher education/research.

Attribute	Percentage of Responses
Agree	50.3
Disagree	7.9
No Opinion	17.2
Strongly Agree	21.7
Strongly Disagree	2.9
Total	100.0

